SATRON VVFe Pressure Transmitter

SATRON VVFe pressure transmitter belongs to V-transmitter family. SATRON VVFe is used for 0 - 4 kPa...0-500 kPa ranges. It is a 2-wire transmitter with HART® standard communication.

SATRON VVF pressure transmitter is suitable for liquid level measurements in ground, rock and ships' tanks, drill well and in open channels. SATRON VVFe pressure transmitter can be used to measure contaminating liquids. Possible foam on the surface of the measured liquid does not disturb the measurement.

SATRON VVFe does not require compressed air supply.

The transmitter's sensor is piezoresistive.



Measuring range and span See Selection Chart.

Zero and Span adjustment Zero elevation: Calibrated span is freely selectable on the specified range depending from the desired option. This can be made by using extern control shafts (analog option), keyboard (display option) or HART®275/375 communicator.

Damping

Time constant is continuously adjustable 0.01 to 60 s.

Response time

Maximum 100 ms

Temperature limits Process: -10 to +80 °C Ambient: -30 to +80 °C

Shipping and storage: -40 to +80 °C. Operating temperature of display: 0 to +50°C (does not affect operation of the transmitter).

Pressure limits

Min. and max. process pressure: See the appended tables.

Volumetric displacement < 0.5 mm³/max. span

Output 2-wire (2W), 4-20 mA, user selectable for linear, square root, inverted signal or the transfer function (16 points) specified by the user

Supply voltage and permissible load See the load capacity diagram; 4-20 mA output: 10-35 VDC.

Humidity limits 0-100 % RH; freezing of condensed water is not allowed in reference pressure channels.

PERFORMANCE SPECIFICATIONS

Tested in accordance with IEC 60770: Reference conditions, specified span, no range elevation, AISI316L diaphragm, silicone oil fill.

Accuracy

±0.1 % of calibrated span (span 1:1-7.5:1 /max.range). On the measuring ranges 7.5:1-50:1: $\pm [0.025+0.010 \text{ x} \left(\frac{\text{max.span}}{\text{calibrated span}}\right)]\% \text{ of}$ calibrated span

(incl. nonlinearity, hysteresis and repeatability)

Long-term stability

±0.1 % of max. span per 12 months

Temperature effect on compensated temperature ranges -20...+80 °C Zero and span shift, type VVFe5: ±0.15 % of max. span

Zero and span shift, type VVFe4: ±0,25 % of max. span

Mounting position effect

Zero error <0.15 kPa, which can be calibrated out.

Vibration effect (IEC 68-2-6: FC): ±0.1 % of measuring range/ 2 g/10 to 2000 Hz 4 g/10 to 100 Hz

Power supply effect

<±0.01 % of calibrated span per volt.

European Directive Information

European Pressure Equipment Directive (PED) (97/23/EY)

- Sound Engineering Practice Electro Magnetic Compatibility (EMC directive 2004/108/EC)

Insulation test voltage 500 V rms 50 Hz.

CONSTRUCTION AND **CALIBRATION**

Wetted materials

Metal parts: AISI316L (EN 1.4404) Jacket of cable: PUR Other materials: AISI303/316 Fill fluid Silicone oil or inert oil.

Housing with PLUG connector, code

Housing: AISI316/303 Seals: Viton® and NBR TEST jacks: MS358Sn/PVDF, protected with silicone rubber shield. PLUG connector: PA6-GF30 jacket, Silicone rubber seal, AISI316 retaining screw.

Housing with junction box/terminal strip, codes M and N:

Housing: AISI303/316; Seals: Nitrile and Viton®; Nameplates: Polyester

Enclosure class: IP66.

Calibration

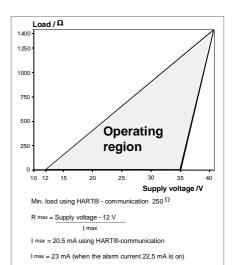
For customer-specified range with 1 s. damping. (If range is not specified, transmitter is calibrated for maximum range.)

Electrical connections

Housing with PLUG connector, code H:

PLUG connector, connector type DIN 43650 model AF; Pg9 gland for cable; wire cross section 0.5 to 1.5 mm².

Housing with junction box/terminal strip, codes M and N: M20x1.5, 1/2-NPT inlet; screw terminals for 0.5 to 2.5 mm² wires.



Supply voltage for transmitter without intrinsic safety (not ATEX)

Pressure limits Minimum process pressure							
Maximum process pressure, MPa				Т	T Minimum process pressure		
		nsmitter type Max. Pressure class pressure	Pressure	°C	for different fill fluids (kPa,abs.)		
	I ransmitter type		class		DC200 100 cSt	Inert oil	
				20	5	8	
	VVFe4	0.3	PN40 PN40	40	8	10	
	VVFe5	1.5		80 120	16 21	28 53	



SATRON VVFe Pressure Transmitter

Weight

Transmitter

- with housing type H : 0,9 kg - with housing type M : 1,4 kg - with housing type N : 1,5 kg

Product Certifications

European Directive Information

Electro Magnetic Compatibility (EMC directive 2004/108/EC)

All pressure transmitters

Atex Directive (94/9/EC)

Satron Instruments Inc. complies with the ATEX Directive.

European Pressure Equipment Directive (PED) (97/

All Pressure Transmitters:

- Sound Engineering Practice

Hazardous Locations Certifications

European Certifications

ATEX Intrinsic Safety

Certification No.: DNV-2007-OSL-ATEX-1346X

(Ex) II 1 GD T135°C EEx ia II C T4 -20°C ≤ Tamb ≤ 50°C

(Ex) II 2 GD T135°C EEx ia II C T4 -20°C ≤ Tamb ≤ 50°C

Input Parameters:

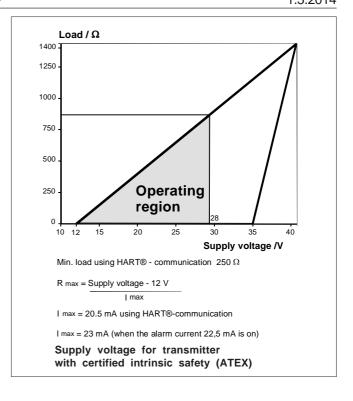
 $U_{i} = 28 \text{ V}$

 $I_i = 93 \text{ mA}$

 $P_i = 0.651 \text{ W}$

 $C_i = 5 nF$

 $L_i = 0.2 \text{ mH}$

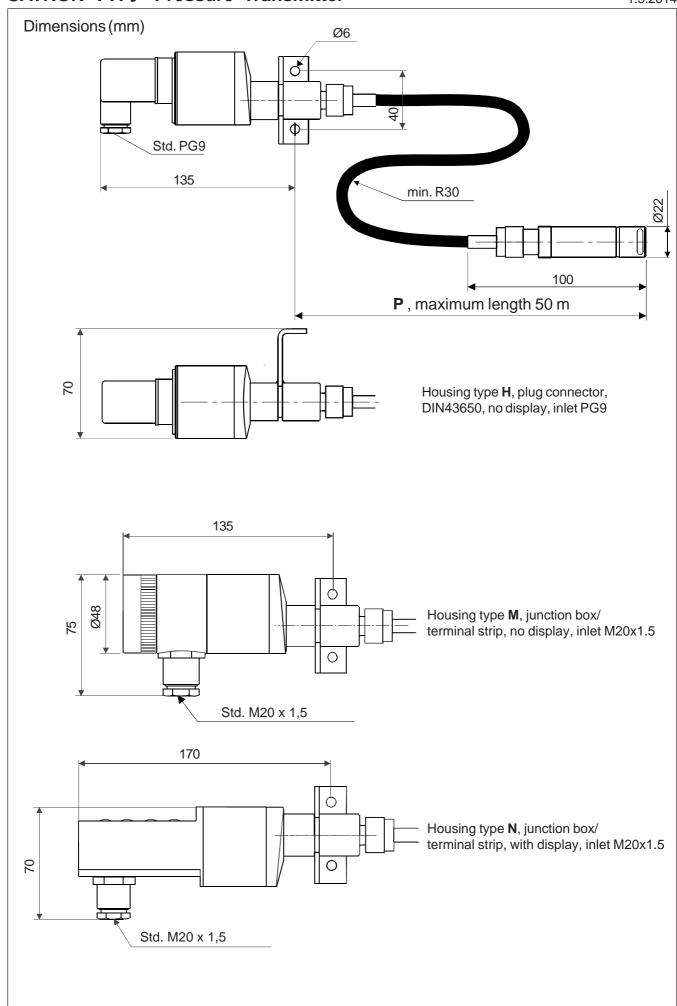


Special Conditions for Safe Use (X):

The enclosure with plastic window and the plastic DIN43650 connector must not be installed in potentially explosive atmosphere requiring category 1 apparatus.

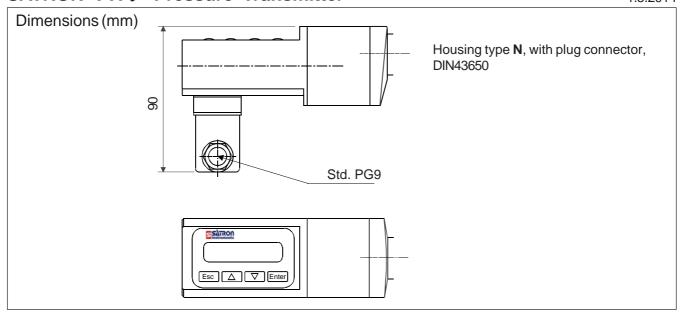
The non-conducting surface of the sensor element may be charged by the flow of non-conducting media, so there may be electrostatic hazard with IIC-gases. These units should be marked 2 GD. The equipment shall be installed and connected according to the manufacturers instructions.



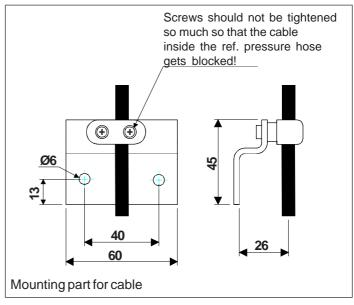


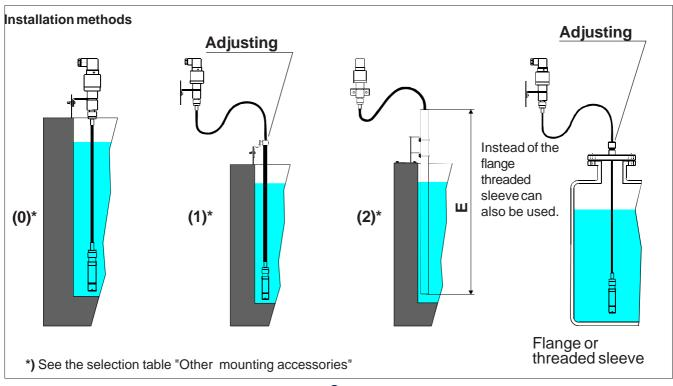


SATRON VVFe Pressure Transmitter

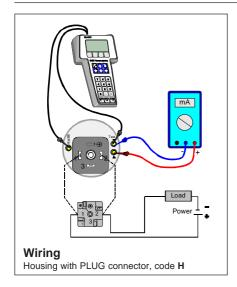


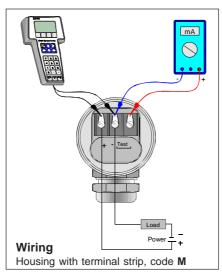


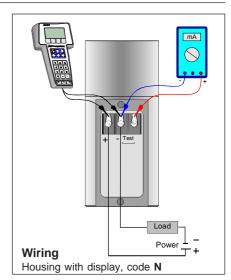


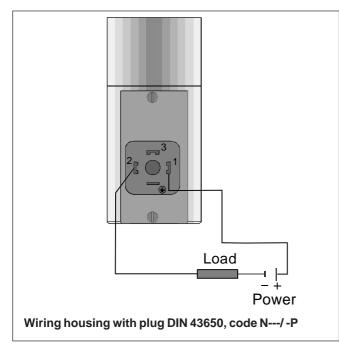














Housing with display, code N

Keyboard:

Esc = Press **Esc** move back towards the top of the main menu.

Use the UP arrow key to move up on the current menu level or to increase the selected parameter value.

■ Use the **DOWN** arrow key to move down on the current menu level or to decrease the selected parameter value.

Enter = Press ENTER to move to a lower level in a menu or to accept a command or parameter value.



SATRON VVF_e Pressure Transmitter

1.5.2014

Selection Chart Adjustability Span, min. Span, max. Measuring range VVFe4 100 kPa (1000 mbar) -100...+100 kPa (-1000...1000 mbar) 4kPa (40 mbar) VVFe 5 10 kPa (100 mbar) 500 kPa (5000 mbar) -100...+500 kPa (-1000...5000 mbar) 4-20mA DC/HART® -protocol Output 0 no flange or thread DB DN50 PN40 AD ANSI 2" 300 lbs AE ANSI 3" 150 DC DN80 PN40 Flange or AC ANSI 2" 150lbs **AE** ANSI 3" 150 lbs AF ANSI 3" 300lbs GA G1A, male thread GB G11/2A, male NA 11/2 - NPT, male GC G2A, male NB 2 - NPT, male sleeve Wetted Flange or thread sleeve Diaphragm Extension Code Material materials Code AISI316L (EN 1.4404) AISI316L (EN 1.4435) AISI316/PUR Fill fluid S Silicone oil G Inert oil Housing type Housing with PLUG-connector, DIN43650, no display, inlet PG9 Housing with junction box/terminal strip, no display, inlet M20x1,5 M N Housing with junction box/terminal strip, with display, inlet M20x1,5 Explosion Atex Intrinsic Safety, (Ex) II 2 GD T135°C No explosion proof classification 1 proof Length P of PTFE/AISI316 hose between sensing element and housing P10 1.0 m hose **P25** 2.5 m hose **P500** 50.0 m hose Length E of mounting/protective tube E10 1.0 m hose E15 1.5 m hose **E55** 5.5 m hose Other mounting 0 No separate fastening parts Separate fastening part for cable, adjustable accessories Mounting bracket and protective tube 2 Special size of electrical inlet N 1/2 NPT P Plug DIN 43650 Pg13.5 **Documentation Calibration Certificate** AE English **Installation and Operating Instructions** IF Finnish IE English Material Certificates No material certificate MC1 Raw materials certificate without appendices, in accordance with SFS-EN 10204-2.1 (DIN 50049-2.1) standard Raw materials certificate for wetted parts with appendices, in accordance with SFS-EN 10204-2.2 (DIN 50049-2.2) MC₂ Raw materials certificate for wetted parts with appendices, in accordance with SFS-EN 10204-3.1B (DIN 50049-3.1B) standard MC3

We reserve the right for technical modifications without prior notice. HART® is a registered trademark of HART Communication Foundation. Hastelloy® is the registered trademark of Haynes International. Teflon® is the registered trademark of E.I. du Pont de Nemours & Co. Viton® is the registered trademark of DuPont Dow Elastomers.

